



SETTING THE FRAME FOR LIVING

Ayala Land Premier presents The Alcoves. Rising atop

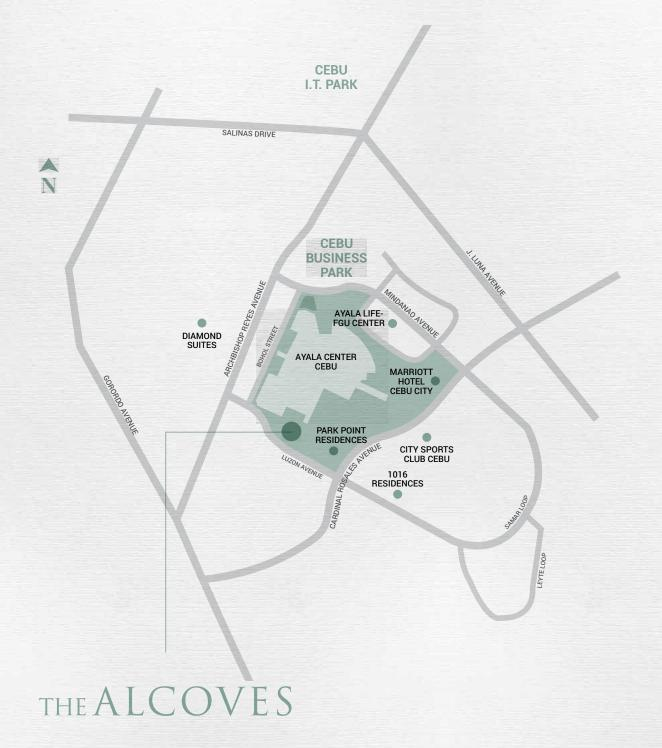
Ayala Center Cebu, a gathering of life's finest details

abounds with select opportunities for leisure, dining,

and retail—defining sensibilities, expressing lifestyles.

A PORTRAIT OF DISTINCTION

Framed within Cebu Business Park, The Alcoves draws together the most sought after destinations for business, leisure, and living. Direct access to Ayala Center Cebu opens a flow of convenience, nurturing with the fine details of life.




The Alcoves is located directly on top of Ayala Center Cebu.

A MASTER COMPOSITION

CEBU PARK DISTRICT

A redevelopment program merging Cebu Business Park and Cebu I.T. Park, twin destinations flourish with business, leisure, and living within one dynamic lifestyle mecca.

The Alcoves rises above Ayala Center Cebu, anchoring this thriving, highly pedestrian, mixed-use regional hub. Drawing more than 50,000 people to the South's premier urban core.



SIGNATURE GETAWAYS

The region's premier destination for shopping, dining, and entertainment, Ayala Center Cebu is the city's defining lifestyle and leisure centerpiece. Surrounding you with this curated selection of flavors, styles, and sensibilities, The Alcoves abounds in the richness of your imagination, exhilarated by myriad offerings for everyday pursuits.

A drive away: pristine beaches and rejuvenating mountain escapes. The Mactan-Cebu International Airport is just 30 minutes away, offering over 850 local and international flights weekly.

WHAT'S NEARBY

BUSINESS

- · Lexmark Plaza
- · Cebu Holdings Center
- Innove
- · Keppel Center
- Pag-IBIG-WTC Center
- · Insular Tower
- · Pioneer Building
- · Ayala Life-FGU Center

COMMERCIAL

- · Ayala Center Cebu
- The Terraces
- · Rustan's Fresh
- · Metro Gaisano
- Rustan's Department Store and Supermarket
- The Walk
- · The Gallery
- Crossroads

LIFESTYLE AND RECREATION

- · City Sports Club Cebu
- Fitness First
- Holiday Gym and Spa
- The Spa at Cebu
- Cebu Country Club
- · Verdemar Golf

ACCOMMODATIONS

- Cebu City Marriott
- Waterfront Cebu City Hotels and Casino
- · The Parklane
- · Quest Hotel
- Diamond Suites and Residences
- Tune Hotels
- Hotel Elizabeth

EDUCATIONAL INSTITUTIONS


- Ateneo Graduate School-Cebu (Cebu Holdings Center)
- University of the Philippines Cebu
- University of San Carlos North Campus
- San Carlos Seminary
- · PAREF Springdale School for Boys
- · Colegio Immaculada Concepcion
- University of Southern Philippines Foundation

MEDICAL INSTITUTIONS

- Cebu Doctors University and Hospital
- Chong Hua Hospital
- Perpetual Succour Hospital

MUSEUMS AND CONVENTION CENTERS

- Sugbo Cultural Center
- Museo Sugbo
- Grand Convention Center
- Waterfront Cebu City Hotels and Casino
- University of Southern Philippines Foundation-Rizaliana Museum



AMENITIES

Direct access to Ayala Center Cebu

Retail and dining establishments at the ground level, 2nd level, and 3rd level

AMENITY DECK AT THE 4TH LEVEL


2,500 sqm landscaped garden deck Kiddie pool Lounge pool Indoor and outdoor playgrounds Function rooms Veranda

THE SKY PAVILION AT THE 35TH LEVEL

Lap pool Pool lounge Fitness gym

BACK-OF-HOUSE FACILITIES

Concierge services
Mail room
Administration office
Water and fire services
Centralized sanitary disposal system



BUILDING FEATURES

Ground level lobby drop-off
Four high-speed elevators:
Three dedicated passenger lifts
One service/passenger lift
Direct access to Ayala Center Cebu
Three basement parking levels
Two amenity levels on the 4th and 35th levels
Six Alcove Gardens on the 7th, 12th, 18th, 23rd, 28th, 33rd levels

SAFETY AND SECURITY

100% backup power
Fire detection and alarm system
24-hour security and building maintenance
Elevator proximity card access



A CAPTIVATING SCENE

Aloft and abounding in six levels across the facade, the distinctive alcove gardens provide green spaces that soothe and inspire. Each deck features a green wall and restful seating for breathing in the sights, a natural respite framing stunning views of Cebu City and beyond.

ROOM	FLOOR	WALL	CEILING	INCLUSIONS
Foyer	Homogeneous Tile	Painted	Painted	
Living/ Dining Area	Homogeneous Tile	Painted	Painted	Air-conditioning Unit
Powder Room*	Homogeneous Tile	Painted	Painted	
Balcony*	Homogeneous Tile	Painted	Painted	
Master Bedroom	Engineered Wood	Painted	Painted	Air-conditioning Unit
Master T&B	Homogeneous Tile	Homogeneous Tile	Painted	
Secondary Bedrooms	Engineered Wood	Painted	Painted =	Air-conditioning Unit
Secondary/ Common T&B	Homogeneous Tile	Homogenous Tile for Shower Area/ Painted	Painted	
Kitchen	Homogeneous Tile	Painted	Painted	Rangehood, Cabinets, Countertops, Sink
Utility Kitchen*	Homogeneous Tile	Painted	Painted	Rangehood, Cabinets, Countertops, Sink
Maid's Room*	Ceramic Tile	Painted	Painted	
Maid's T&B*	Ceramic Tile	Ceramic Tile for Shower Area/ Painted	Painted	

^{*}Applicable in certain unit types

UNIT FEATURES

Functional kitchens with built-in rangehood

Provision for food waste disposal unit

Provision for storage-type water heaters*

Inverter-type air-conditioning units

Kohler® and Grohe® (or equivalent) bathroom fixtures**

Provision for washer/dryer

Individual metering for water and electricity

Walk-in closet for master bedrooms*

Engineered wood flooring for all bedrooms

Homogeneous tile finishes for living and dining areas and T&B**

Audio Guest Annunciator System incorporated with panic/duress button

CATV provision for all bedrooms and living area

A choice between two telephone line service providers per unit

Provision for fiber optic internet

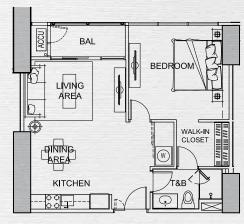
^{*} in select units

^{**} except for maid's room/maid's T&B/utility area

UNIT OFFERINGS

UNIT TYPE	NUMBER OF UNITS	APPROXIMATE UNIT AREA RANGE	APPROXIMATE BALCONY AREA RANGE	PARKING ALLOCATION
One Bedroom Classic	261 units	58-69 sqm 624-743 sqft	up to 3 sqm 32 sqft	1 slot per unit *
One Bedroom Zen	118 units	58-73 sqm 624-785 sqft	3-8 sqm 32-86 sqft	1 slot per unit *
Two Bedroom Classic	29 units	106 sqm 1,141 sqft		1 slot per unit
Grand Corner Suite	58 units	134-136 sqm 1,442-1,464 sqft	8 sqm 86 sqft	1 slot per unit
Alcove Suite	6 units	112 sqm 1,206 sqft		1 slot per unit
Sky Alcove	1 unit	153 sqm 1,647 sqft		1 slot per unit
Sky Suite	3 units	131-136 sqm 1,410-1,464 sqft	up to 8 sqm 86 sqft	1 slot per unit
Sky Villa	4 units	250-259 sqm 2,691-2,788 sqft	8 sqm 86 sqft	2 slots per unit

^{*}Applicable in certain units

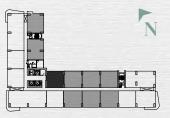


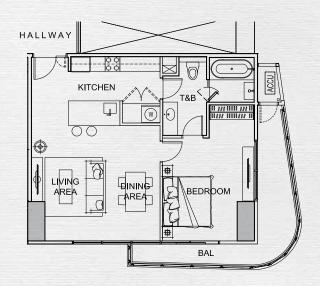
HALLWAY

ONE BEDROOM CLASSIC

UNIT AREA APPROX. 58-69 SQM | 624-743 SQFT BALCONY AREA UP TO 3 SQM | 32 SQFT

All units have a walk-in closet and a balcony

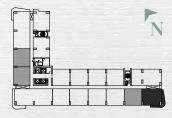


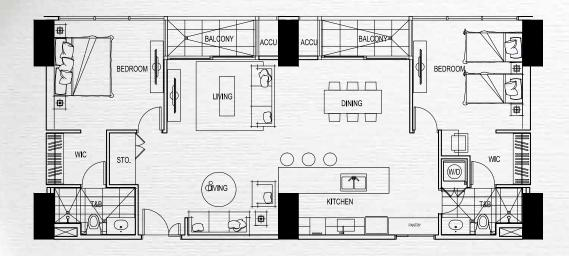


ONE BEDROOM ZEN

UNIT AREA APPROX. 58-73 SQM | 624-785 SQFT BALCONY AREA APPROX. 3-8 SQM | 32-86 SQFT

All units have a spacious Japanese-layout bathroom with a bathtub and a balcony



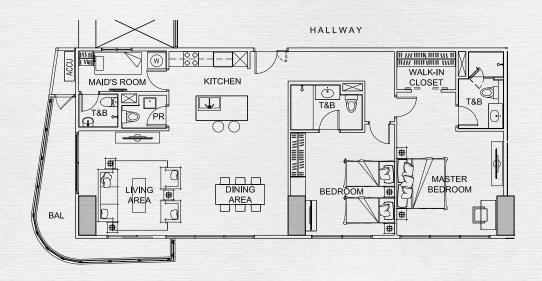


COMBINABLE UNITS

The Alcoves highlights urban living with insightful sensibility. Through minimal partition adjustments, adjacent units may be configured to create larger and more diversified living spaces adapting to every stage in life.

- *Image shows the possible layout of two (2) combined One Bedroom Classic units. The buyer shall undertake to combine his units after turnover, subject to approval.
- *Only applicable to the following One Bedroom Units: B and C; H and J; M and N; O and P.





GRAND CORNER SUITE

UNIT AREA APPROX. 134-136 SQM | 1,442-1,464 SQFT BALCONY AREA UP TO 8 SQM | 86 SQFT

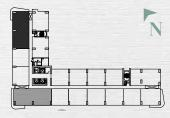
Two-bedroom corner units with a powder room and an en-suite toilet and bath for master and secondary bedrooms


Master bedrooms with a walk-in closet

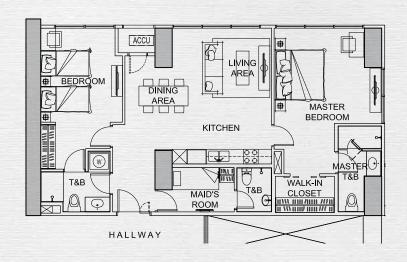
Galley-type kitchen layout

All units include a maid's room with toilet and bath and a utility area

Features views of the mountains







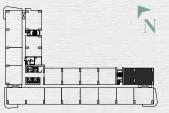
TWO BEDROOM CLASSIC

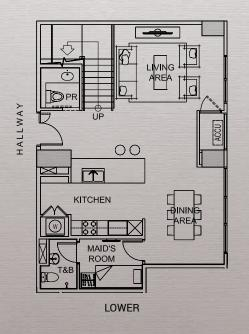
UNIT AREA APPROX. 106 SQM | 1,141 SQFT

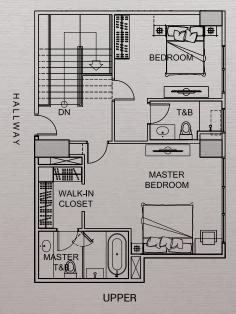
Corner units with a walk-in closet and an en-suite toilet and bath for master and secondary bedrooms

All units include a maid's room with toilet and bath and a utility area

Features views of the city







SKY ALCOVE

The only unit of its kind, the Sky Alcove emblazons high-rise living with a distinctive bi-level layout that opens expansive views to the city and beyond.

UNIT AREA APPROX. 153 SQM | 1,647 SQFT


Only one unit of this type located on the 36th level, 36C


This unit has a powder room, an en-suite secondary toilet and bath for master and secondary bedrooms, a maid's room with toilet and bath, and a utility area

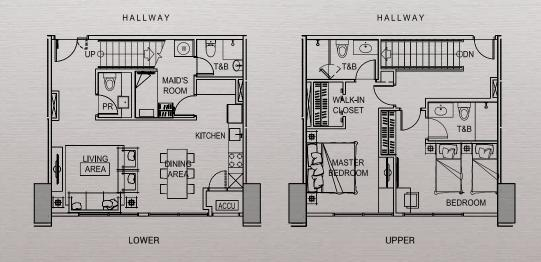
Master bedroom with a walk-in closet

Galley-type kitchen layout

Features views of the sea and the city







ALCOVE SUITE

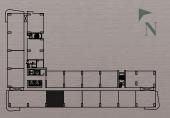
Perched prominently on the facade, the Alcove Suites present six extraordinary residences in spacious bi-level formats.


UNIT AREA APPROX. 112 SQM | 1,206 SQFT

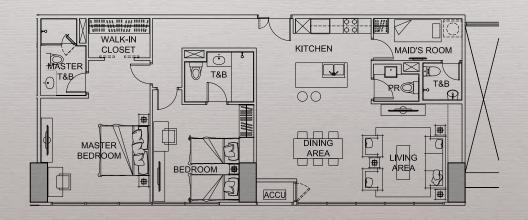
Only six units of this type: 5R, 10R, 16R, 21R, 26R, and 31R

All units have a powder room and an en-suite toilet and bath for master and secondary bedrooms

Master bedrooms with a walk-in closet







SKY SUITE

A heightened level of privacy defines the unique Sky Suites—a trio of rare units embellished with the choicest details.

UNIT AREA APPROX. 131-136 SQM | 1,410-1,464 SQFT BALCONY AREA UP TO 8 SQM | 86 SQFT

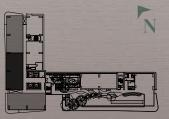
Only three units of this type located on the 35th level: 35A, 35B, and 35C

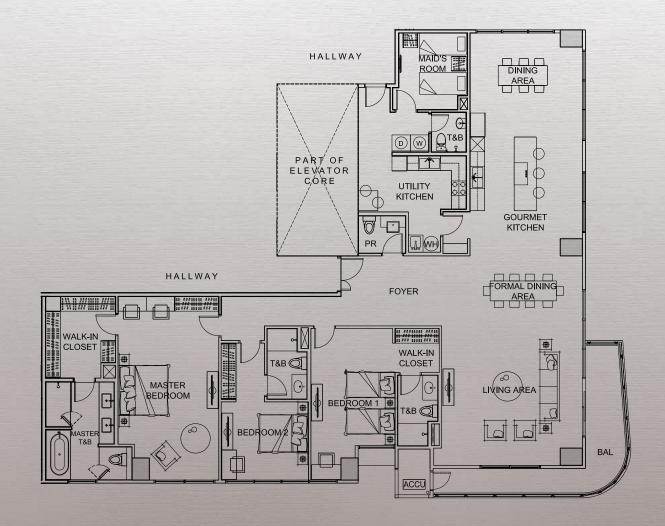
All units have a powder room, an en-suite secondary toilet and bath for master and secondary bedrooms, a maid's room with toilet and bath, and a utility area

Master bedrooms with a walk-in closet

Galley-type kitchen layout

Features views of the mountains





SKY VILLA

A limited selection of living expanses on the distinctive Sky Levels, Sky Villas reveal the largest spaces and the finest views.

UNIT AREA APPROX. 250-259 SQM | 2,691-2,788 SQFT BALCONY AREA APPROX. 8 SQM | 86 SQFT

Only four units of this type located on the two topmost levels, the 36th and 37th: 36A, 36B, 37A, and 37B

All units include a powder room and en-suite toilet and bath for all bedrooms, a maid's room with toilet and bath, and a utility area


Master bedroom and one secondary bedroom with walk-in closets

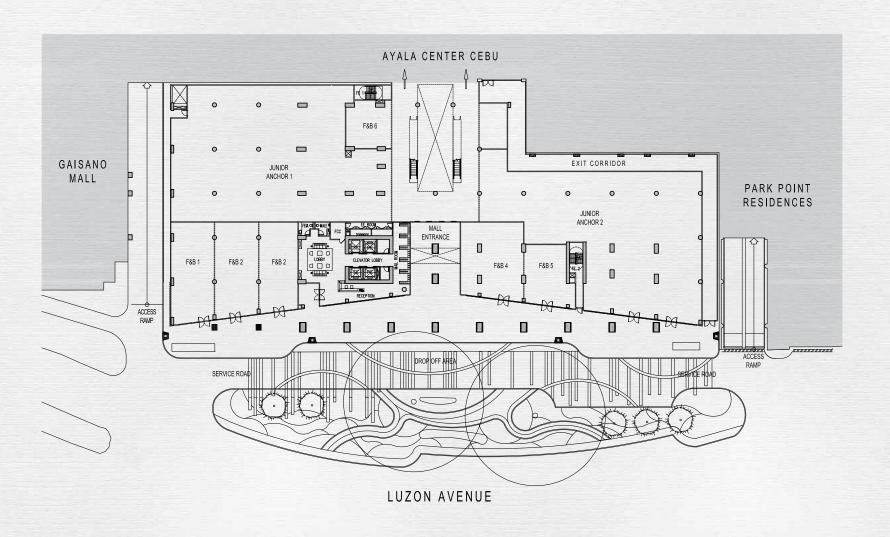
Gourmet galley-type kitchen layout with a utility kitchen

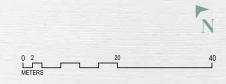
36A and 37A feature views of the city, the sea, and the Sky Pavilion

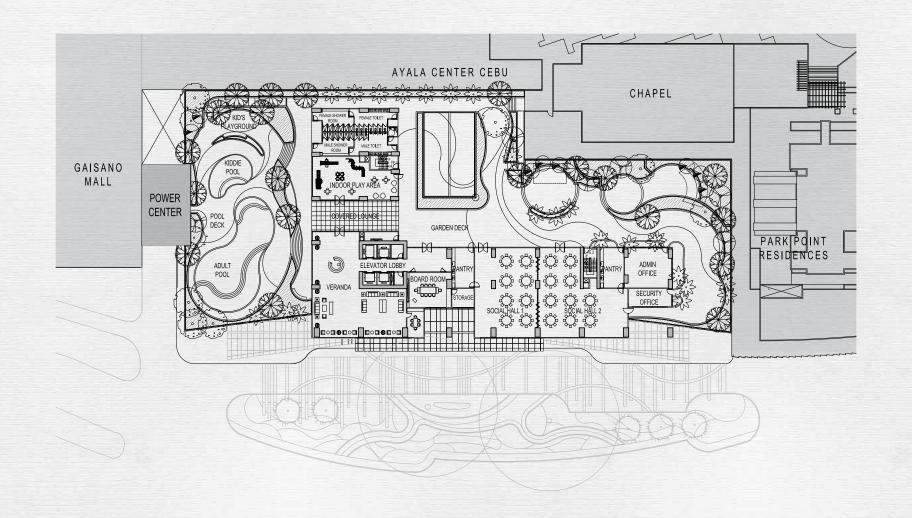
36B and 37B feature views of the city and the mountains

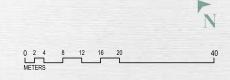












ALCOVE SUITE LEVEL (LOWER FLOOR)

5th, 10th, 16th, 21st, 26th, and 31st Floors





One Bedroom Classic

Two Bedroom Classic

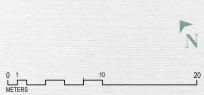
Grand Corner Suite

Alcove Suite

ALCOVE SUITE LEVEL (UPPER FLOOR)

6th, 11th, 17th, 22nd, 27th, and 32nd Floors





One Bedroom Classic

Two Bedroom Classic

Grand Corner Suite

Alcove Suite

ALCOVE GARDEN LEVEL

7th, 12th, 18th, 23rd, 28th, and 33rd Floors





One Bedroom Classic

Two Bedroom Classic

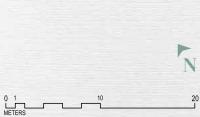
Grand Corner Suite

Alcove Garden

TYPICAL LEVEL

8th, 9th, 14th, 15th, 19th, 20th, 24th, 25th, 29th, 30th, and 34th Floors

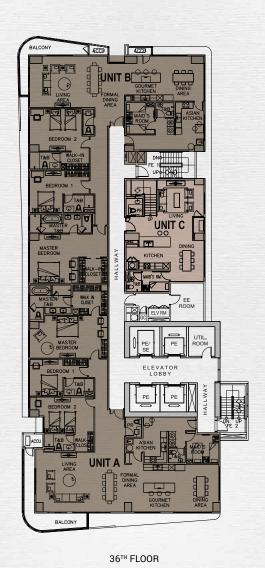


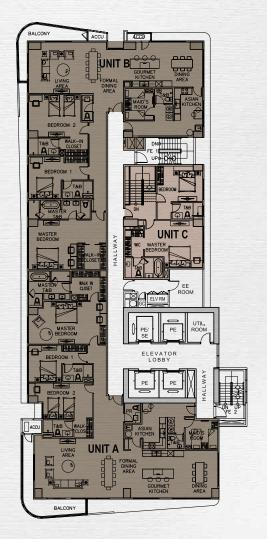


One Bedroom Classic

Two Bedroom Classic

Grand Corner Suite

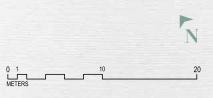


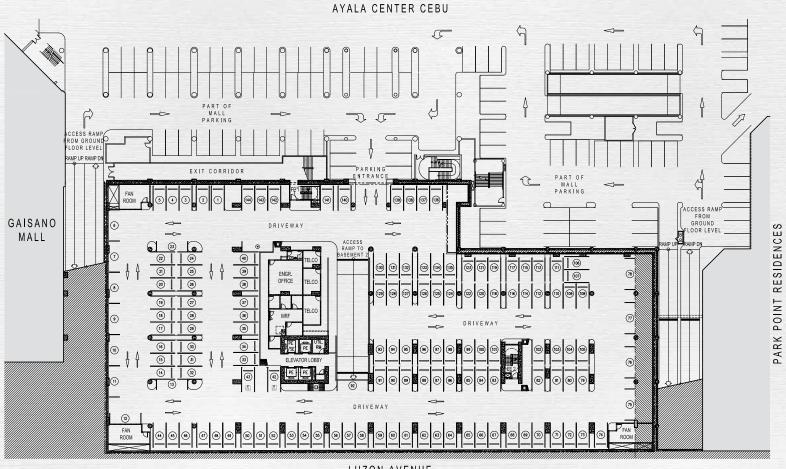


37TH FLOOR

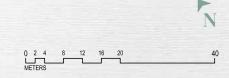
Sky Alcove

Sky Villa

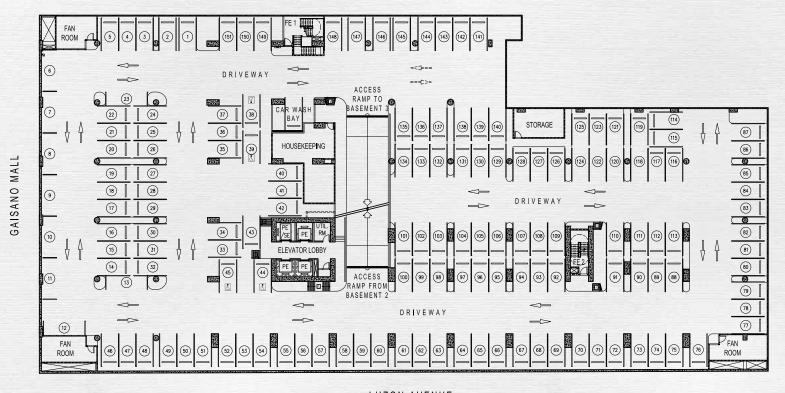




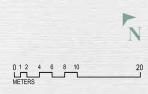
LUZON AVENUE



AYALA CENTER CEBU

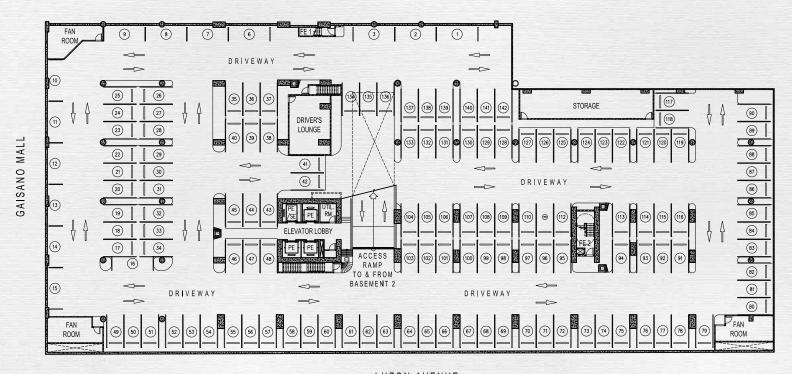


LUZON AVENUE

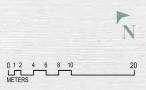


PARK POINT RESIDENCES

AYALA CENTER CEBU



LUZON AVENUE



PARK POINT RESIDENCES



